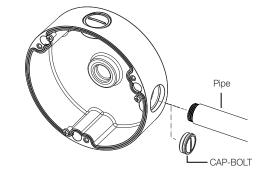
WISENET MOUNT-BRACKET SBV-136B

Product Overview

This product is an adaptor used to install our Vandal Dome Camera (SNV-L6083R, L5083R / SCV-5080, 5082, 5083, 5085, 6023, 6023R, 5083R, 6083R) in the electric gang box or on the wall or ceiling.

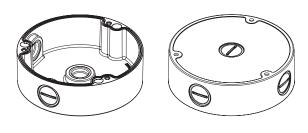
2 Remove the cap-bolt in the selected direction before inserting the pipe.



Installation Precautions

Please make sure to install on an area which is strong enough to support more than 4 times of the total weight of this product and the camera. Depending on some installation conditions, this product can be connected to 0.75" PF which is a screw peak processed pipe.

Package



MOUNT-BRACKET



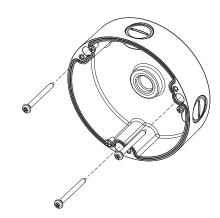
SCREW-SPECIAL ANCHOR



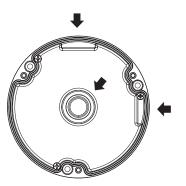
R SCREW-MACHINE

Installation

1 Install the mount bracket on a desired position.

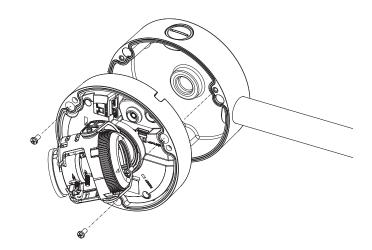


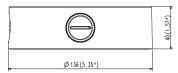
However, take into consideration the pipe insertion direction.
 There are three directions available for inserting the pipe.



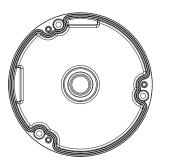
Product Outline

3 Attach the case-bottom to the mount bracket.









Product Specifications

Weight	345g
Material	Aluminum
Operating Temperature	-50°C~60°C
Operating Humidity	0~100%

MEMO